

REGULAR MEETING OF THE

BOARD OF DIRECTORS

Our mission is to develop, deliver, operate and maintain high-quality roadways and related transportation solutions.

January 31, 2024



AGENDA ITEM #1

Bobby Jenkins Chairman

Welcome and opportunity for public comment



CONSENT AGENDA ITEMS #2-4

Bobby Jenkins Chairman

- 2. Approve the minutes from the December 13, 2023 Regular Board Meeting
- 3. Prohibit the operation of certain vehicles on Mobility Authority toll facilities pursuant to the Habitual Violator Program
- 4. Approve the annual compliance report for submittal to the Texas Department of Transportation as required by 43 Texas Administrative Code §26.65



CONSENT AGENDA ITEM #3

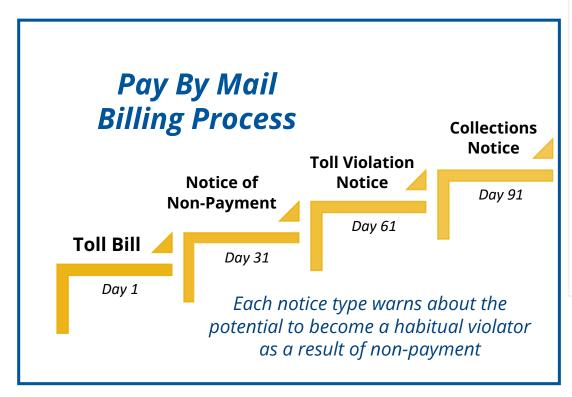
Tracie Brown Director of Operations

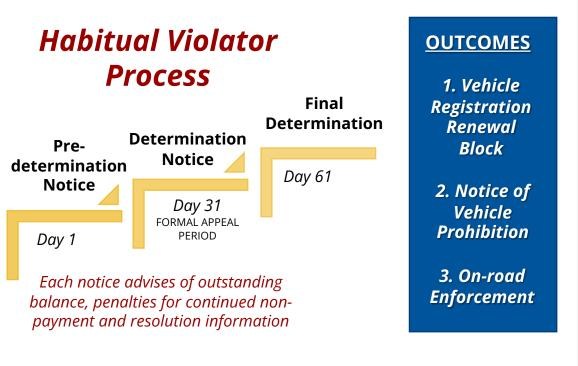
Prohibit the operation of certain vehicles on Mobility Authority toll facilities pursuant to the Habitual Violator Program

COLLABORATION | INNOVATION | SERVICE | SAFETY | STEWARDSHIP

Escalating Communications







Mobility Authority Policy Codes



Section 301.010(d-f): Customer Service & Violation Enforcement Policies

- Customers with 100 or more events non-payment within a period of one year and who have received at least two written notices of non-payment may be considered habitual violators.
 An event of non-payment is considered to be one unpaid toll transaction.
- Following a final determination that a registered owner with at least 100 unpaid toll
 violations within a year is a habitual violator, the authority may report a vehicle owned or
 leased by a person determined to be a habitual violator to a county tax assessor-collector or
 the Texas Department of Motor Vehicles in order to cause the denial of a vehicle registration.
- By order of its Board of Directors, the Authority may prohibit the operation of a motor vehicle owned or leased by a person determined to be a habitual violator on all authority toll roads. Vehicles that continue to operate on a toll road after the prohibition are subject to ticketing and impounding.

HV Prohibited Vehicle Action Summary January 2024



- Approve a Vehicle Prohibition Order for the identified habitual violator customers
 - » Number of prohibited vehicles: 5,896
 - » Total number of related unpaid tolls: 2,515,871
 - Average number of outstanding tolls per vehicle: 427
 - Average unpaid balance: \$1,358.27

Next Steps

- » Customers will receive *Prohibition Order* by mail
- » Customers found to be in violation of the prohibition are subject to a warning, a citation with up to \$500 fine and / or vehicle impoundment by local law enforcement



REGULAR ITEMS





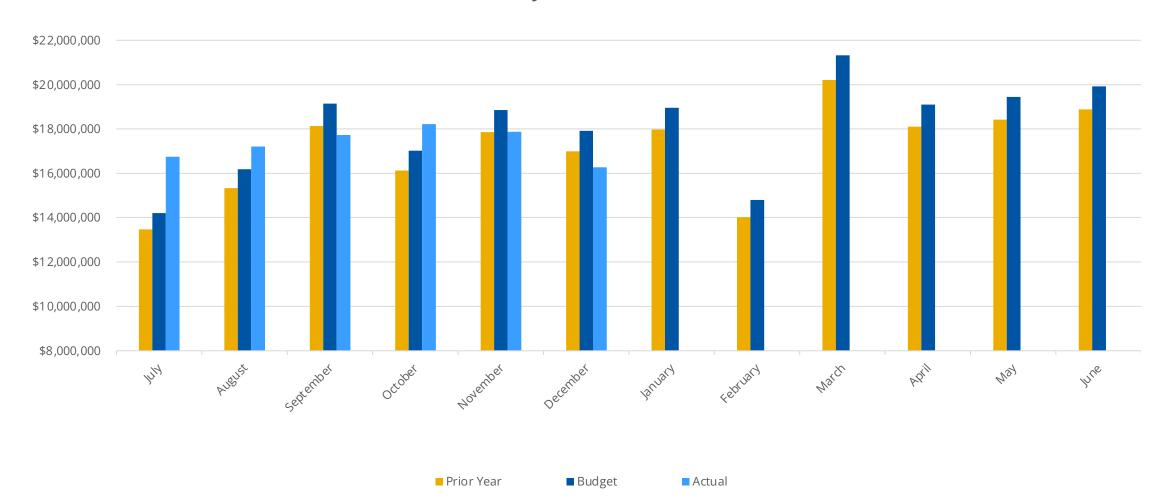
José Hernández Chief Financial Officer Accept the financial statements for November 2023 and December 2023

COLLABORATION | INNOVATION | SERVICE | SAFETY | STEWARDSHIP

Fiscal Year 2024 System Toll Revenues



FY 2024 System Toll Revenues

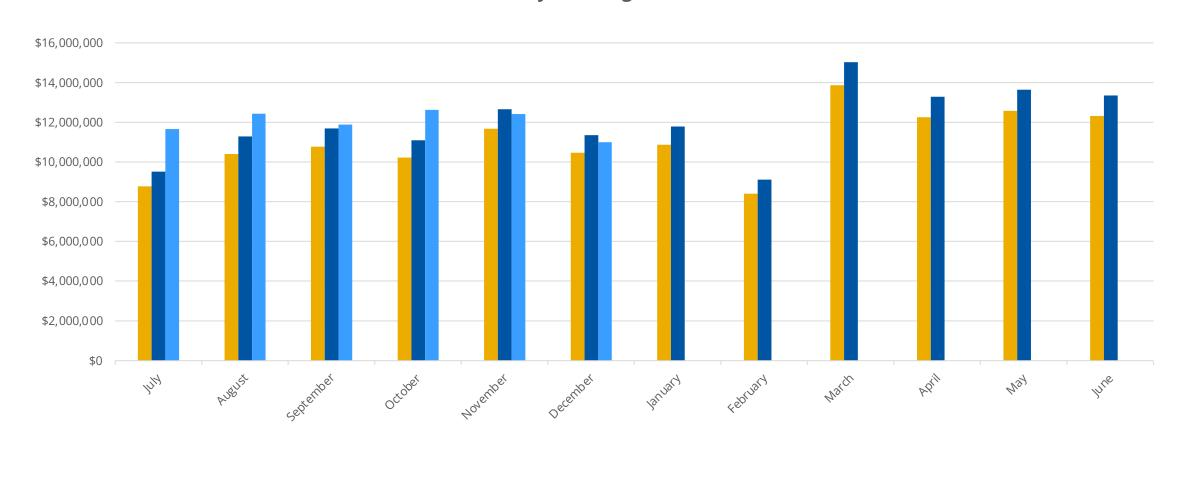


Fiscal Year 2024 System Tag Revenues

Prior Year



FY 2024 System Tag Revenues



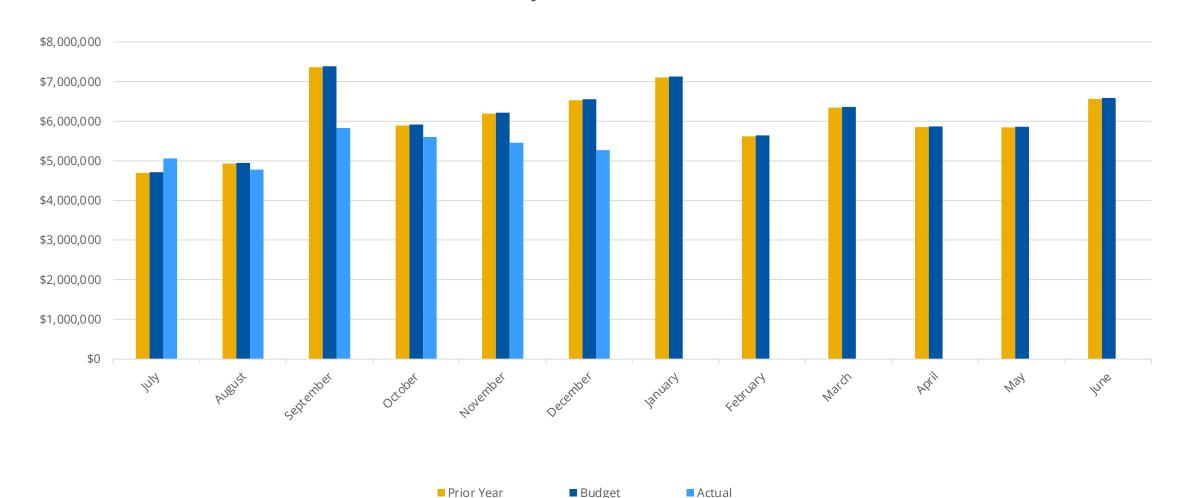
Budget

Actual

Fiscal Year 2024 MoPac Toll Revenues



FY 2024 System PBM Revenues



Budget

Actual

System Unaudited Income Statement — FY24 (



CTRMA System - Fiscal 2024 Unaudited Income Statement as of December 31, 2023

<u>Revenues</u>	Budget	Unaudited	
Toll Revenues	143,942,400	72,014,749	
Video Tolls	60,394,700	26,358,650	
Fee Revenue	12,531,400	5,943,992	
Interest Income	24,905,700	24,189,358	
Other	1,175,500	7,559	
Total Revenues	242,949,700	128,514,309	53%
<u>Expenses</u>			
Operating Expense			
Salaries and Benefits	7,633,210	3,529,702	
Administrative	6,406,197	2,757,554	
Operations and Maintenance	40,925,526	14,260,692	
Special Projects and Contingencies	5,885,000	1,035,944	
Total Operating Expense	60,849,933	21,583,891	35%
Cash Flow After Operating Expense	182,099,767	106,930,418	

System Performance – 1st Half Fiscal 2024



Revenues

- » System toll revenues:
 - Essentially on par with budgeted amounts 49% collected YTD
 - Tag 51%; Video 44%; Fees 47%
- » Interest earnings crushing forecast 99% of budget amount collected YTD:
 - \$433.5MM in Treasuries/Agencies with maturities from 3 months to 2 years
 - \$626.6MM local government investment pool/money market fund yielding over 5.2%
- » Florida tag revenue commenced in August \$615 thousand collected YTD
- » Toll rates increase of 3.7% effective January 1, 2024
- » Prepaid License Plate rate implemented January 1, 2024 10% higher than tag rate for tag account holders with no transponder on vehicle

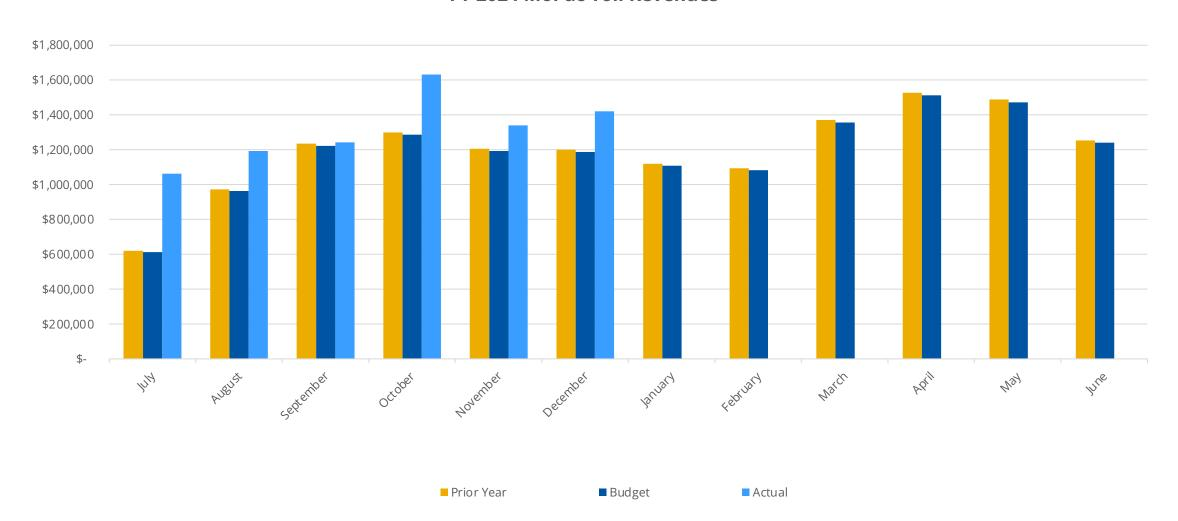
Expenses

- » Operating and maintenance expenses at 35% YTD
- » No substantive trends or anomalies year-to-date
- » Net Operating Income of \$68.5MM after July 1st debt service payment

Fiscal Year 2024 MoPac Toll Revenues



FY 2024 MoPac Toll Revenues



MoPac Unaudited Income Statement — FY24



MoPac - Fiscal 2024 Unaudited Income Statement as of December 31, 2023

<u>Revenues</u>	Budget	Unaudited	
Toll Revenues	9,850,300	5,879,203	
Video Tolls	3,957,300	1,837,805	
Fee Revenue	431,500	193,587	
Interest Income	-	383,480	
Other			
Total Revenues	14,239,100	8,294,075	58%
<u>Expenses</u>			
Operating Expense			
Salaries and Benefits	-	-	
Administrative	71,763	834	
Operations and Maintenance	3,680,454	968,103	
Special Projects and Contingencies	200,000	41,838	
Total Operating Expense	3,952,217	1,010,775	26%
Operating Income	10,286,883	7,283,300	

MoPac Performance - 1st Half Fiscal 2024



Revenues

- » Toll revenues:
 - Tag revenues YTD \$5.9MM; 60% of budget
 - Pay By Mail YTD \$2MM; 46% of budget
 - More conservative revenue budget for MoPac due to managed dynamics
- » Interest earnings \$383M YTD

Expenses

- » All operating expense categories are lower than expected ranges to date
- » Operating expenses are at 26% of annual budget
- » Personnel expenses not budgeted
- » Net Operating Income of \$900M after July 1st loan payment and \$6MM Regional Infrastructure Fund (RIF) contribution
- » Next RIF contribution scheduled for fiscal year 2025 \$10MM
- » MoPac General Fund balance \$12.5MM
- » Capital budget \$1.9MM surface repair and \$4MM roadside toll system






Jori Liu Director of Communications

Approve and adopt the 2023 Annual Report

COLLABORATION | INNOVATION | SERVICE | SAFETY | STEWARDSHIP

Annual Report





- Our yearly review of the agency and its performance.
- Features key projects and financial statements

Required as part of the Texas
 Administrative Code

Distribution





 Distributed digitally to an extensive list of elected officials, key stakeholders and agency e-newsletter subscribers



Printed copies available upon request and provided to investors



Available on website



Shared via social media



Overview

Leadership





Building Better





 Transformed \$670 million into \$2.98 billion in infrastructure improvements



 6 roadways, over 600 tolled and non-tolled lane miles developed



About half of that includes non-tolled improvements

183A Phase III






- Construction underway
 - » Two tolled lanes in each direction (extension of the existing 183A Toll Road)
 - » Adjacent shared use path from Hero way to Seward Junction Loop
- Accommodates future growth
- Completion anticipated 2025

183 North Mobility Project






- Construction underway
 - » Two express lanes in center median
 - » Fourth general-purpose lane
 - » Connection to MoPac Express Lane
- Will allow for complete connectivity from Liberty Hill to downtown Austin
- Completion anticipated 2026

Barton Skyway Ramp Relief Project





- Construction underway
 - » Adds pavement for auxiliary and merge lanes on southbound MoPac
- Intends to alleviate congestion at Winsted Lane, Enfield Road, Bee Caves Road, and Barton Skyway
- Completion anticipated 2024

Building Added Value



 More than 70 miles of shared use paths or sidewalks are in place or planned.



45SW Trail

 4.5-mile trail with interpretive signs and augmented reality experiences.





183 Trail

• 10-mile trail with trailheads, interpretive signage installed in 2023, and augmented reality experiences.





2023 Financial Statements











Cory Bluhm Asst. Director of IT & Toll Systems

Discuss and consider approving a contract with Freeit Data Solutions, Inc. for information technology services

COLLABORATION | INNOVATION | SERVICE | SAFETY | STEWARDSHIP

Information Technology Services Overview



- The Mobility Authority requires an information technology (IT) consultant to provide technical service and advice regarding hardware and software used to fulfill the Mobility Authority's mission and operations:
 - IT Hardware
 - Cybersecurity and Network Security
 - Data Backup and Retention
 - Help Desk Ticketing System
 - Inventory Management
 - Annual Cybersecurity Training
 - External Systems Interface
 - Other tasks related to these services

Texas DIR Procurement



The procurement is being acquired under a Texas
 Department of Information Resources (DIR) contract
 with Freeit Data Solutions, Inc., DIR contract #DIR-CPO-4863

 Freeit has partnered with Sigma Information Group Inc. to offer IT support services

Budget Overview



Description	Unit Cost	Unit	Total
Monthly Managed Services	\$15,754.90	24 months	\$378,117.60
Annual Security Awareness Training (for 40 people)	\$680.00	2 years	\$1,360.00
		\$379,477.60	
	\$37,947.76		
	Special Projects Allowance		
	Contract Not	\$500,000.00	

Recommendation



- Staff recommends approving an agreement with Freeit Data Solutions, Inc. for IT consulting services
 - » Not to Exceed Amount: \$500,000.00
 - Includes 10% contingency and allowance for special projects
 - » Funding Source
 - Operating Budget over two years
 - » Term: 2 years
 - February 1, 2024 January 31, 2026
 - Three possible 1-year extensions





Cory Bluhm Asst. Director of IT & Toll Systems

Discuss and consider approving a contract with SHI Government Solutions, Inc. for Microsoft Enterprise software

COLLABORATION | INNOVATION | SERVICE | SAFETY | STEWARDSHIP

Enterprise Services Overview



 The Mobility Authority utilizes software subscriptions from Microsoft in its daily operations. Microsoft provides enterprise software subscriptions through three-year minimum commitments with annual reviews for adjustments to add or remove users. The Mobility Authority's latest three-year commitment expires on January 31, 2024

- Exchange Online
- Office 365
- Power Automate
- Power BI

- Visio
- SQL
- System Center
- Windows Server

Texas DIR Procurement



- The procurement is being acquired under a Texas
 Department of Information Resources (DIR) contract with
 SHI Government Solutions, Inc., DIR contract #DIR-CPO
 5237
- The current request seeks to execute a new three-year Microsoft Enterprise Agreement

Budget Overview



Description	Unit Cost	Unit	Total
Microsoft Enterprise Software Subscriptions	\$66,571.13	3 years	\$199,713.39
Azure Server Subscription	\$24,000.00	3 years	\$72,000.00
	\$271,713.39		
	\$28,286.61		
Contract Not to Exceed Amount:			\$300,000.00

Recommendation



- Staff recommends executing an agreement with SHI
 Government Solutions, Inc. for Microsoft Enterprise software
 subscriptions for a three-year term
 - » Not to Exceed Amount: \$300,000
 - » Funding Source
 - Operating Budget over three years
 - » Term: 3 years
 - February 1, 2024 January 31, 2027



BRIEFINGS & REPORTS



AGENDA ITEM #9A-C

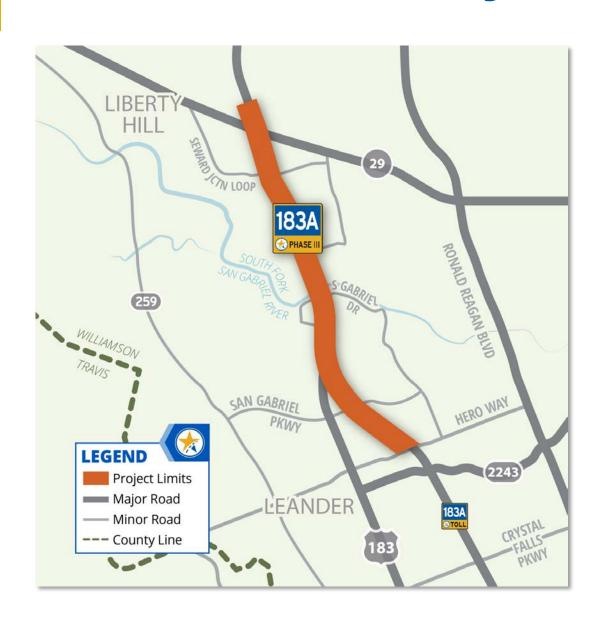
Mike Sexton, P.E. Director of Engineering

Quarterly Updates

- A. 183A Phase III Project
- B. 183 North Mobility Project
- C. Barton Skyway Ramp Relief Project

183A PHASE III PROJECT





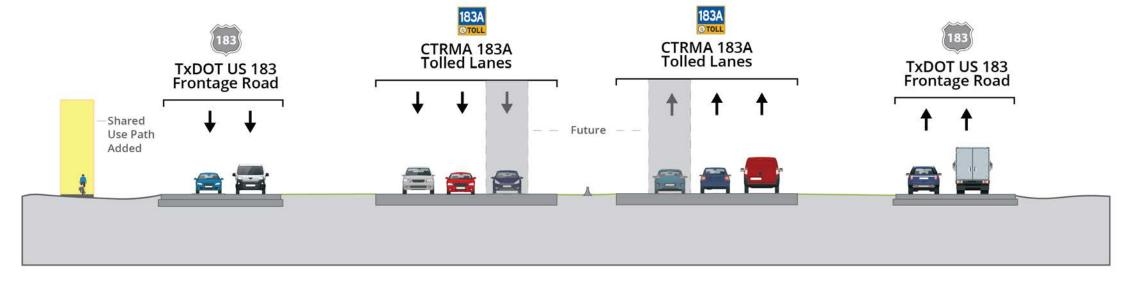
- Project Description: The project includes a 5.3-mile extension of the existing 10-mile 183A Toll Road to the north
- Limits: Hero Way to north of SH 29
- Total Project Cost: \$259M
- Construction Cost: \$175M
- Notice to Proceed: 3/28/2021
- Open to Tolling: Early 2025

183A PHASE III PROJECT





Under Construction



PROJECT FINANCIALS



Original Contract Amount:	\$ 175,695,656.17
Authorized Changes (Change Order and Amendments)	
Previous Periods:	\$ 1,339,534.28
This Period:	\$ 0
Current Authorized Contract Amount:	\$ 177,035,190.45
Draw Requests 1 – 32 (Jan. 2021 through Sept. 2023)	\$ (104,650,384.54)
Draw Request 33 (Oct. 2023)	\$ (3,511,840.87)
Draw Request 34 (Nov. 2023)	\$ (3,160,753.20)
Draw Request 35 (Dec. 2023)	\$ *(3,411,936.39)
Total Amount Earned to Date:	\$ (114,734,915.00)
Amount remaining for work to be completed:	\$ 62,300,275.45
Total Percentage of Budget Expended through Dec. 2023:	64.8%

Notes:

Deductions from Construction Contract indicated by (\$X.XX)

* Estimated and Pending CTRMA Acceptance

183A PHASE III PROJECT STATUS



- Current Project Status:
 - » Contract Time started 4/26/2021
 - » Overall Project Time elapsed is 76.3% through December 2023
- Work Underway:
 - » Bridges Substructure and Superstructure
 - » Retaining Walls
 - » Drainage Systems
 - » Earthwork for Mainlanes
 - » ITS/Elec Duct Runs and Service/ITS Poles
 - » Roadway Mainlane Base and Concrete Paving
 - » Overhead Sign Structures

CONSTRUCTION ACTIVITIES: STATE HIGHWAY 29







September 2023

December 2023



CONSTRUCTION ACTIVITIES: SOUTH OF SEWARD JUNCTION LOOP







September 2023

December 2023




CONSTRUCTION ACTIVITIES: HERO WAY





September 2023



December 2023



CONSTRUCTION ACTIVITIES: RETAINING WALL AND BRIDGE PROGRESS AT STATE HIGHWAY 29







September 2023

December 2023

CONSTRUCTION ACTIVITIES: MAINLANE CONCRETE PAVING






CONSTRUCTION ACTIVITIES: POND RETAINING



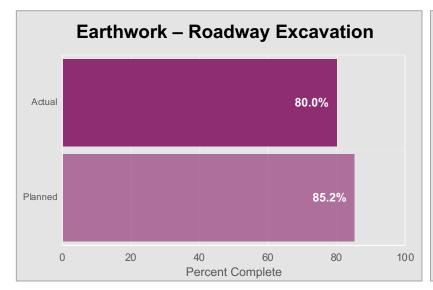


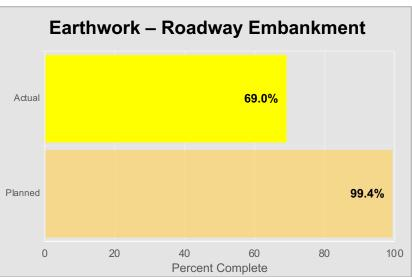


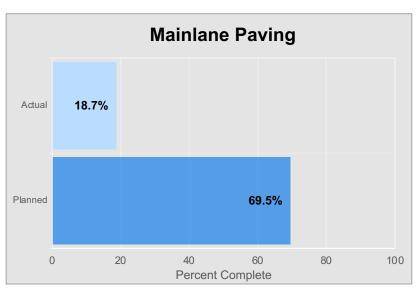


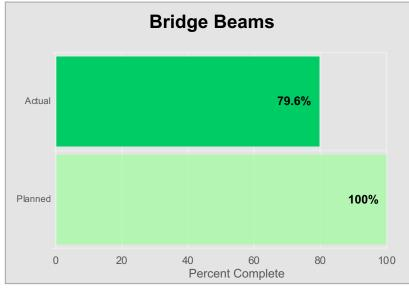
CONTRACT METRICS

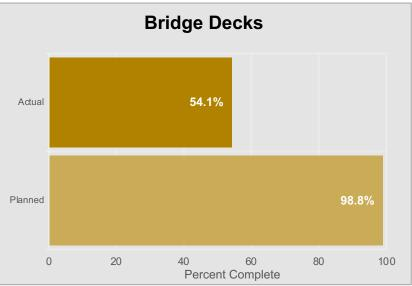


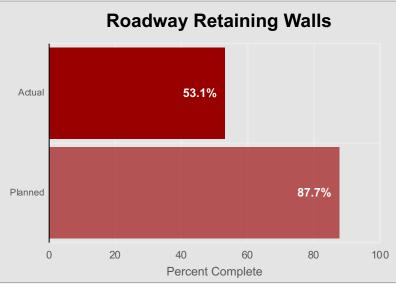






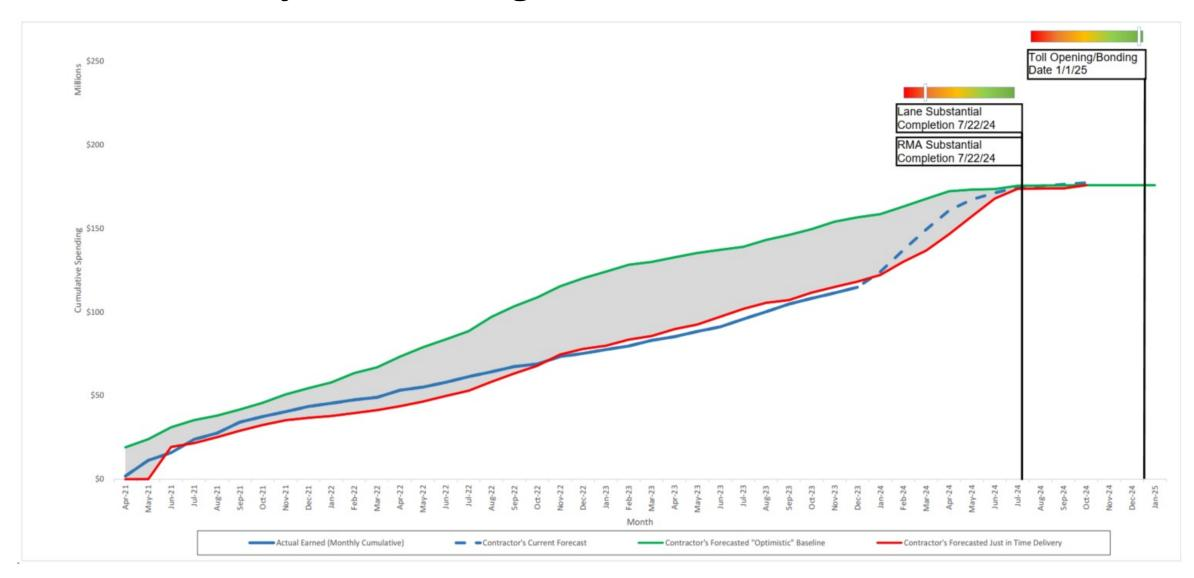






CONTRACT METRICS (cont.)

Contractor Projected Earnings vs. Actual



ONGOING PUBLIC OUTREACH



Project Newsletter Quarterly Project Website 183A.com

Twitter @183AToll

183A Phase III @183atoll · Nov 13, 2023

Stakeholder Communication Continuous







Promote











Larkspur Neighborhood Event 10/14/23



AGENDA ITEM #9A-C

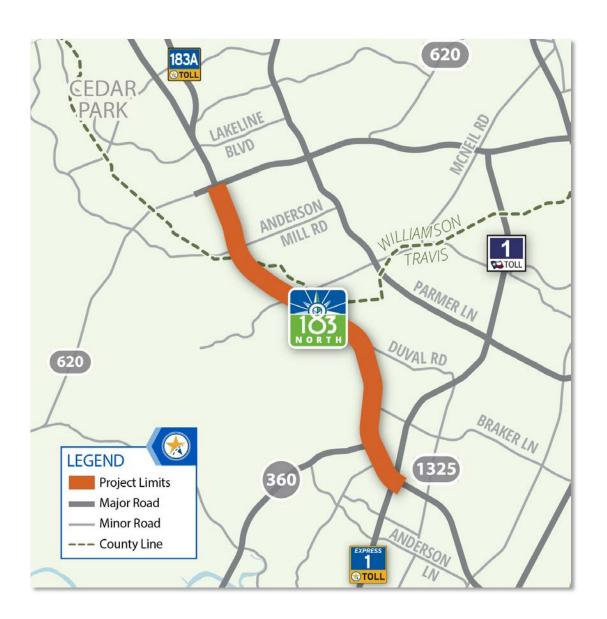
Mike Sexton, P.E. Director of Engineering

Quarterly Updates

- A. 183A Phase III Project
- B. 183 North Mobility Project
- C. Barton Skyway Ramp Relief Project

183 NORTH MOBILITY PROJECT

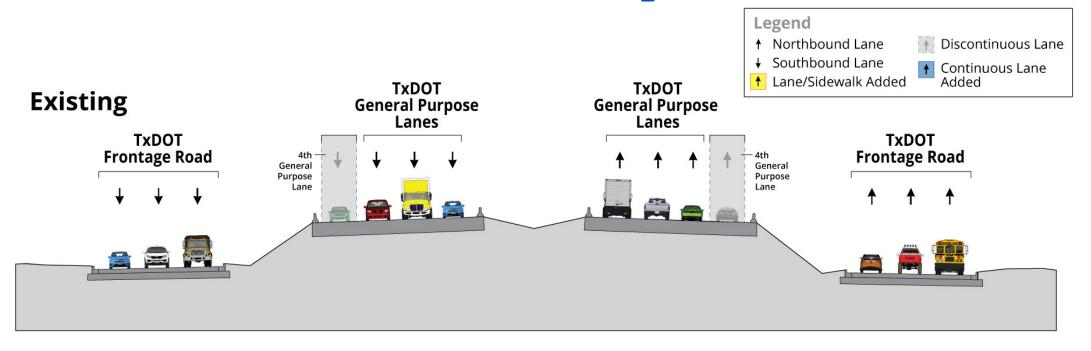


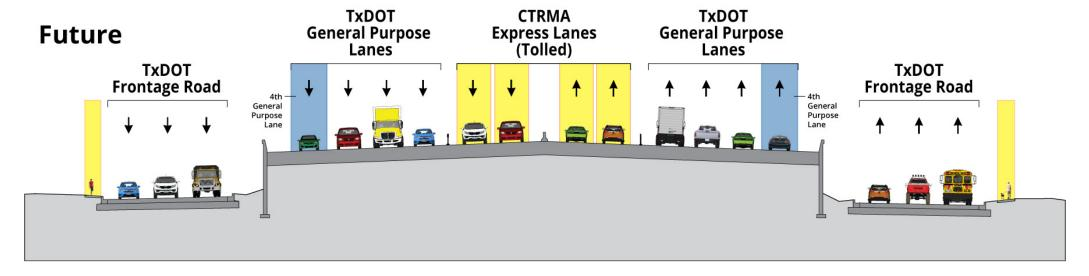


- Project Description: 9-mile Express Lane Project along US 183; GP Lane improvements; DCs at MoPac
- Limits: SH 45 to MoPac
- Total Project Cost: \$612M
- Design/Build Cost: \$492.1M
- Notice to Proceed: NTP1 Issued 4/15/2021; NTP2/3 issued 6/28/2021
- Open to Tolling: Early 2026

183 NORTH MOBILITY PROJECT







PROJECT FINANCIALS



Original Contract Amount:	\$ 477,149,654.00
Authorized Changes (Change Order and Amendments)	
Previous Periods:	\$ 14,843,120.58
This Period:	\$ 57,269.76
Current Authorized Contract Amount:	\$ 492,050,044.34
Draw Requests 1 – 30 (Apr 2021 through Sept 2023)	\$ (203,818,720.55)
Draw Request 31 (Oct 2023)	\$ (10,278,467.71)
Draw Request 32 (Nov 2023)	\$ (7,767,734.18)
Total Amount Earned to Date:	\$ (221,864,922.44)
Amount remaining for work to be completed:	\$ 270,185,121.90
Total Percent of Budget Expended through November 2023:	45.1%

PROJECT STATUS



- Current Project Status:
 - » Contract Time Started 4/15/2021
 - » Overall Project Time elapsed is 62.8% through November 2023
- Design Status:
 - » All design packages have been approved for construction

PROJECT SCHEDULE



- Schedule Update
 - » Maximum Early Completion Incentive is \$10,000,000 (\$50,000/day up to 200 days)
 - » Latest schedule update from GHC shows they will achieve Substantial Completion 4 days late (pending 4-day Force Majeure Change Order)
 - » GHC Completion Date: 6/16/25
 - » Contractual Substantial Completion: 6/12/25

CONSTRUCTION ACTIVITIES



- Construction Activities continue over the next quarter:
 - » Bridge substructure work (drilled shafts, columns, caps)
 - » Bridge superstructure work (set beams, deck panels, concrete bridge decks)
 - » Median pavement work
 - » Overhead sign structure work
 - » Toll gantry and pavement work
 - » Utility Adjustments
 - » Sidewalk and driveway work
 - » Retaining Walls
 - » Pond work

CONSTRUCTION ACTIVITIES: STRUCTURES








October 2023 January 2024



CONSTRUCTION ACTIVITIES: PAVEMENT PROGRESS










October 2023

January 2024

CONSTRUCTION ACTIVITIES: DIRECT CONNECTOR









August 2023 January 2024



CONSTRUCTION ACTIVITIES: ROADWAY







September 2023


January 2024



CONSTRUCTION ACTIVITIES: SIDEWALKS








September 2023

January 2024




CONSTRUCTION ACTIVITIES: ABUTMENT







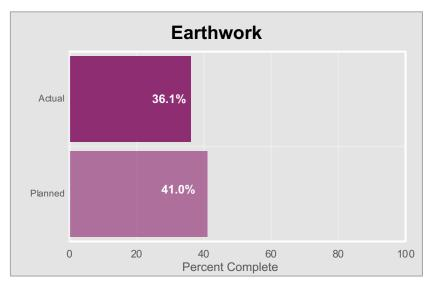
January 2024

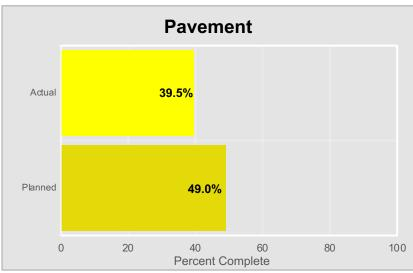


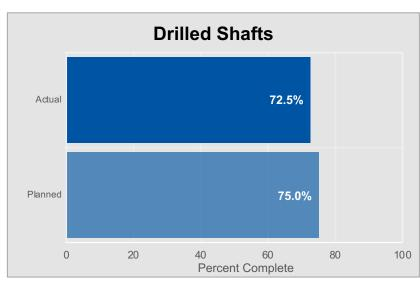
October 2023

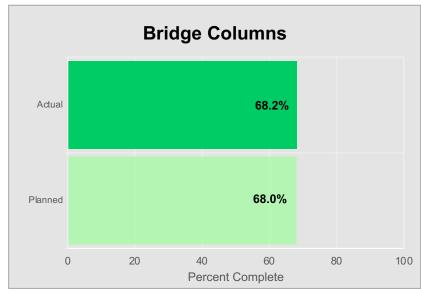
CONTRACT METRICS

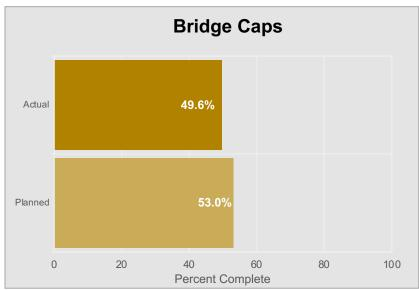


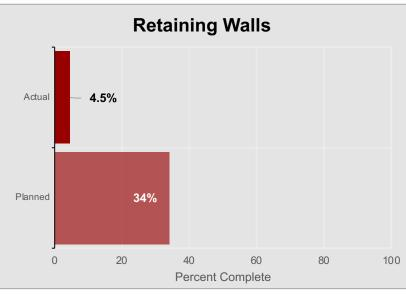






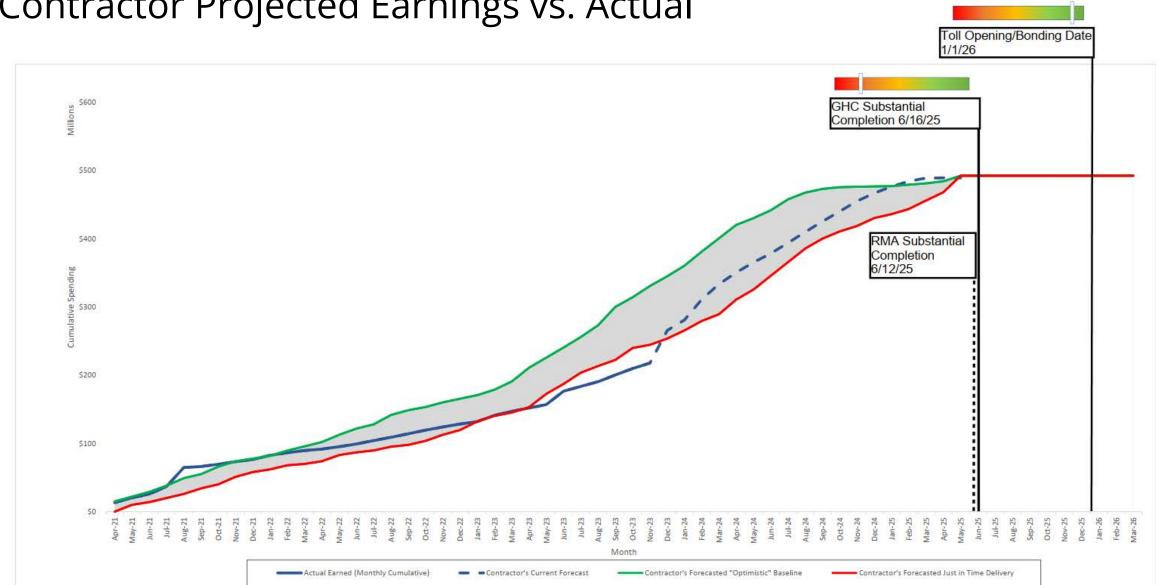






183 NORTH PROJECT

Contractor Projected Earnings vs. Actual




Ongoing Public Outreach



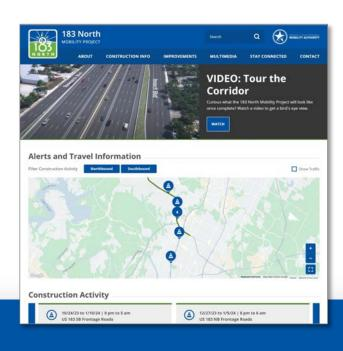
Project Newsletter

Every Other Month



Project Website

183North.com



Twitter

@183North









In the Community



Great Hills Ladies Club | **October**

In October, the Great Hills Ladies Club invited the team to present general project information and answer questions at their monthly meeting. Attendees were instructed on how to sign up for project news and alerts, and the feedback was positive.



Balcones Village/ Spicewood HOA Meeting | November

In November, the team met with the Balcones Village/Spicewood at Balcones Village HOA to provide a general project overview, timeline and answer questions about the project from HOA members. Prior to the presentation, the team handed out informational materials and giveaway items.



Arboretum Home for the Holidays | December

In December, the team set up an informational booth at the Home for the Holidays Arboretum event to share project information and promote our new project visualization animation video. We also gave out some festive project items, and visitors were encouraged to sign up for our newsletter and travel alerts emails.





AGENDA ITEM #9A-C

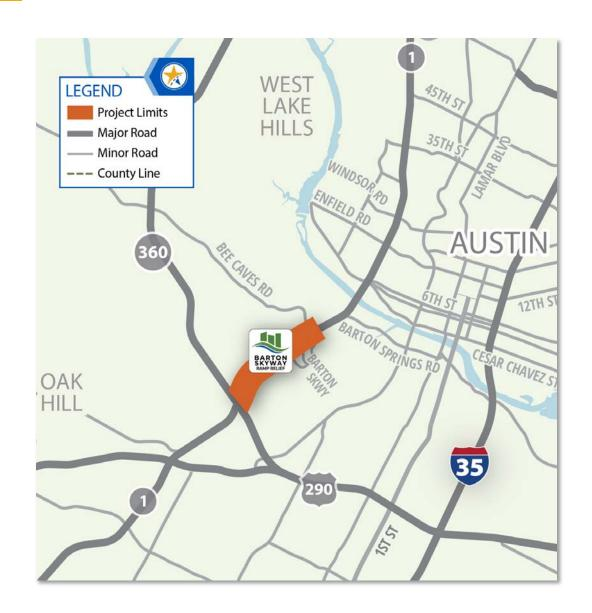
Mike Sexton, P.E. Director of Engineering

Quarterly Updates

- A. 183A Phase III Project
- B. 183 North Mobility Project
- C. Barton Skyway Ramp Relief Project

BARTON SKYWAY RAMP RELIEF

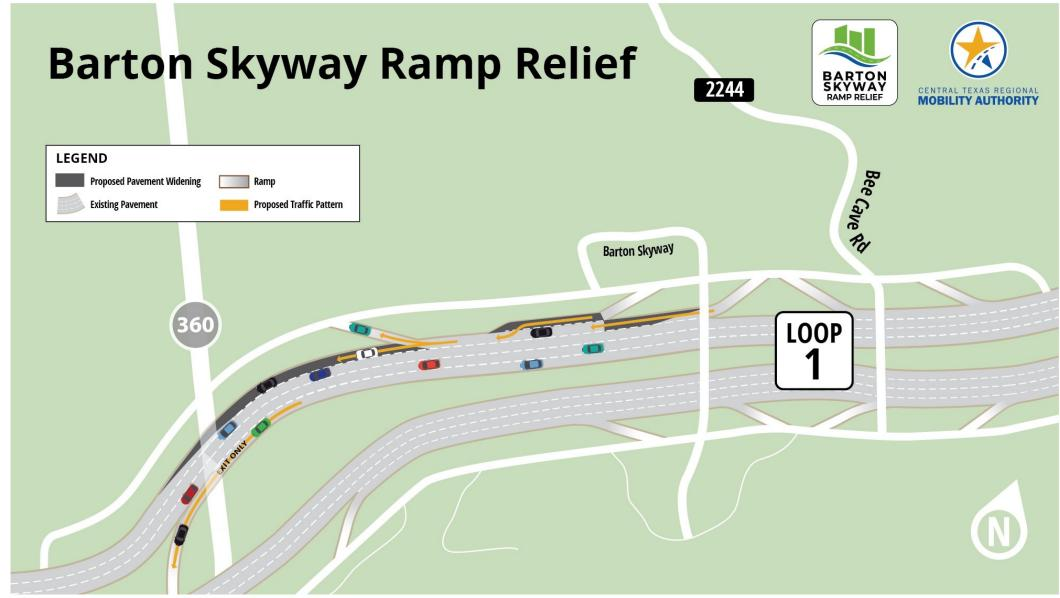




- Project Description: Pavement widening for auxiliary and merge lanes along southbound MoPac
- **Limits:** From Barton Skyway to Loop 360
- Total Project Cost: \$10.1M
- Construction Cost: \$6.9M
- Limited Notice to Proceed: 10/17/2022
- Notice to Proceed: 1/31/2023
- **Est. Completion:** Spring 2024

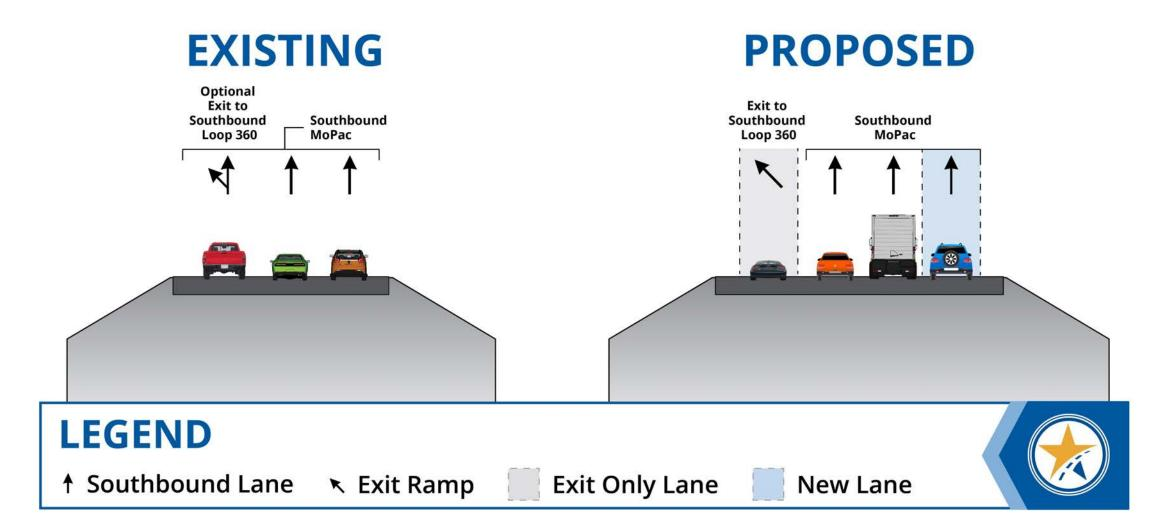
BARTON SKYWAY RAMP RELIEF





BARTON SKYWAY RAMP RELIEF






BARTON SKYWAY RAMP RELIEF



- Current Project Status:
 - » Interim Milestone 1: 05/08 06/02
 - Bee Caves entrance ramp closure
 - » Interim Milestone 2: 06/12 07/17
 - Barton Skyway entrance ramp closure
 - » Completed asphalt pavement widening
 - Outside widening from the exit to northbound Loop 360 to the Loop 360 underpass
 - Inside widening at Loop 360 underpass
 - » Concrete barrier constructed
 - » Completed asphalt mill and inlay
 - » Lighting installations and relocations completed
 - » Sign bridges installed
 - » Re-striped to the final lane configuration




PROJECT FINANCIALS



Original Contract Amount:	\$ 6,903,147.18
Authorized Changes (Change Order and Amendments)	
Previous Periods:	\$ 0.00
This Period:	\$ 0.00
Current Authorized Contract Amount:	\$ 6,903,147.18
Draw Request 1-11 (Nov. 2022 through Sept. 2023)	\$ (3,965,342.92)
Draw Request 12 (Oct. 2023)	\$ (315,838.32)
Draw Request 13 (Nov. 2023)	\$ (803,812.77)
Draw Request 14 (Dec. 2023)	\$ (74,235.07)
Total Amount Earned to Date:	\$ (5,159,229.08)
Amount remaining for work to be completed:	\$ 1,743,918.10
Total Percent of Budget Expended through Sept. 2023:	75%

CONSTRUCTION ACTIVITIES: ASPHALT PAVING








Outside Widening at Loop 360 October 2023

Inside Widening at Loop 360 November 2023

CONSTRUCTION ACTIVITIES: MILL & INLAY








North of Loop 360 November 2023

CONSTRUCTION ACTIVITIES: SIGN BRIDGES






South of Barton Skyway November 2023



Loop 360 Underpass November 2023

CONSTRUCTION ACTIVITIES: MBGF & CONCRETE BARRIER







Loop 360 Underpass November 2023

Loop 360 Underpass November 2023

BARTON SKYWAY RAMP RELIEF STATUS



- Upcoming Activities:
 - » Final Surface Course Paving Operations
 - » Final Pavement Markings
 - » Overhead and Roadside Sign Installations
- Public Outreach:
 - » Lane Configuration Change
 - Social Media 8700+ subscribers
 - Roadside Digital Message Signs
 - Construction Update Email
 - Project Website
 - » Construction Updates and Notices
 - » Project page on MobilityAuthority.com





EXECUTIVE DIRECTOR REPORT



AGENDA ITEM #10A

James Bass Executive Director

Executive Director Report

A. Agency performance metrics

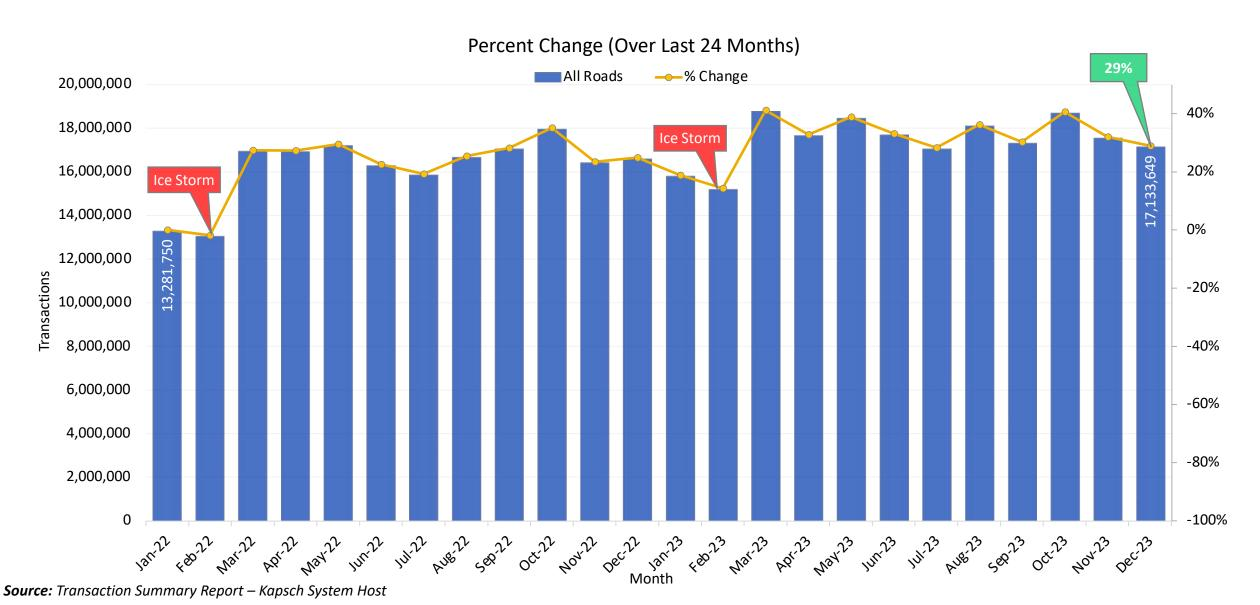
I. Roadway performance

II.Call center performance

Monthly <u>Transaction</u> Trend

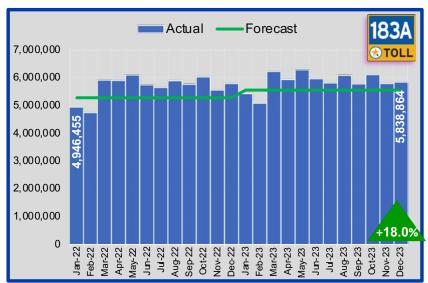


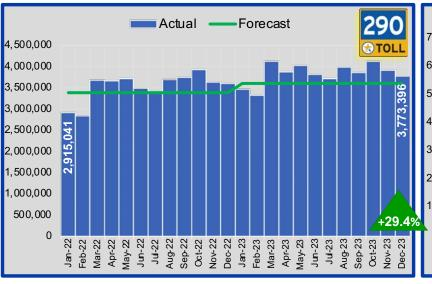


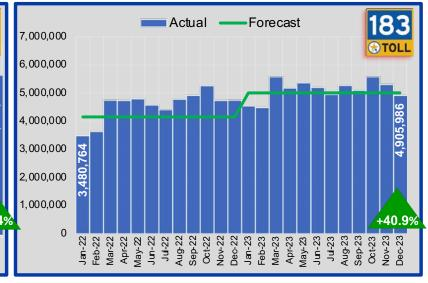


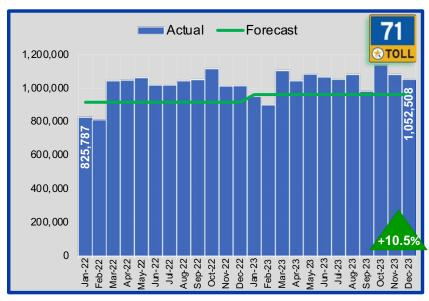
Monthly <u>Transaction</u> Trend by Roadway

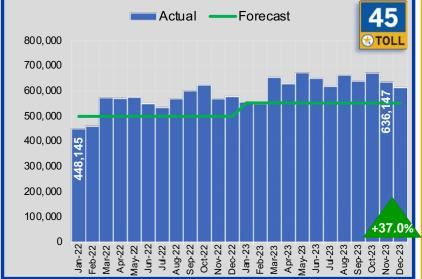
(Percent Change Over Last 24 Months)

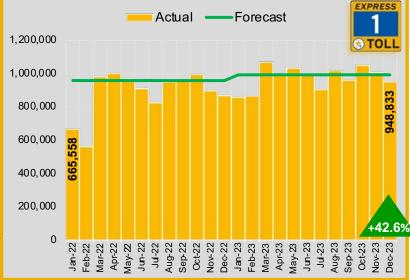






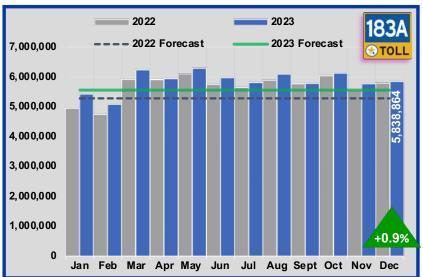


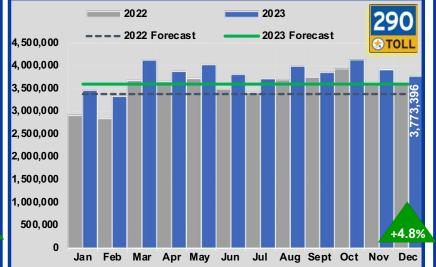


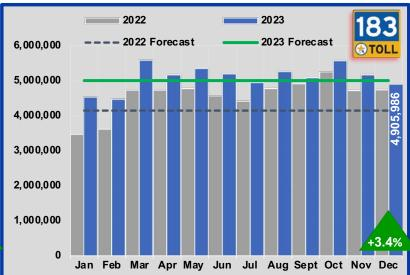


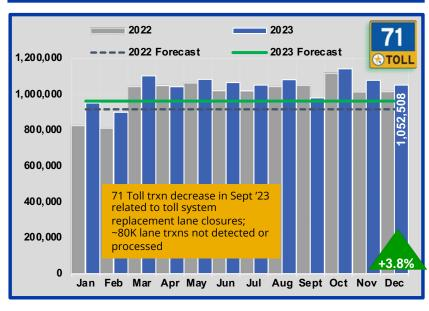
Monthly <u>Transaction</u> Trend by Roadway

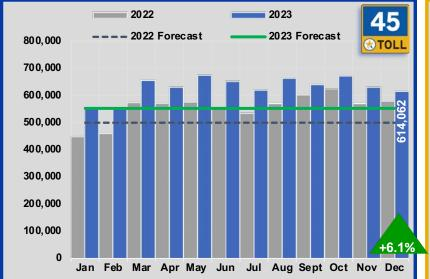
(Percent Change Over December 2022)

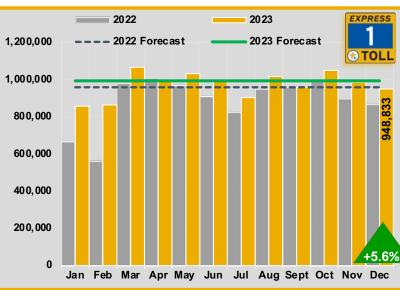










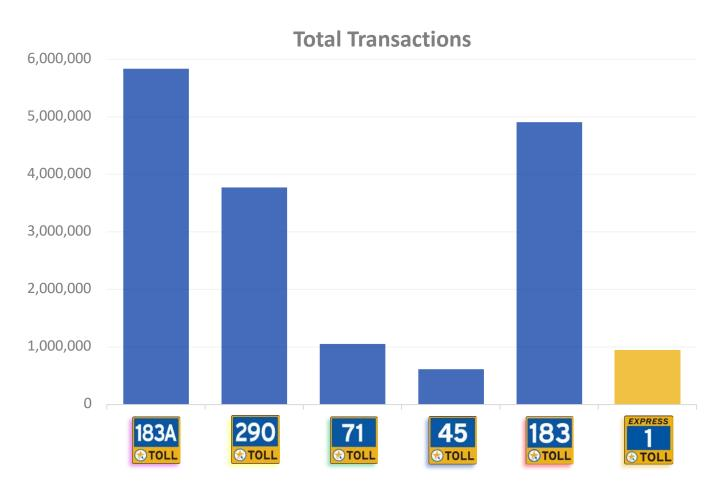


Transactions and Pre-Paid Penetration

December 2023



Roadway	Total Pre-paid Penetration %
183A Toll	62.93%
290 Toll	53.52%
71 Toll	57.88%
45SW Toll	64.75%
183S Toll	52.33%
MoPac	67.13%
ALL	57.63%



Source: Reconciliation Report



AGENDA ITEM #10A

James Bass Executive Director

Executive Director Report

A. Agency performance metrics

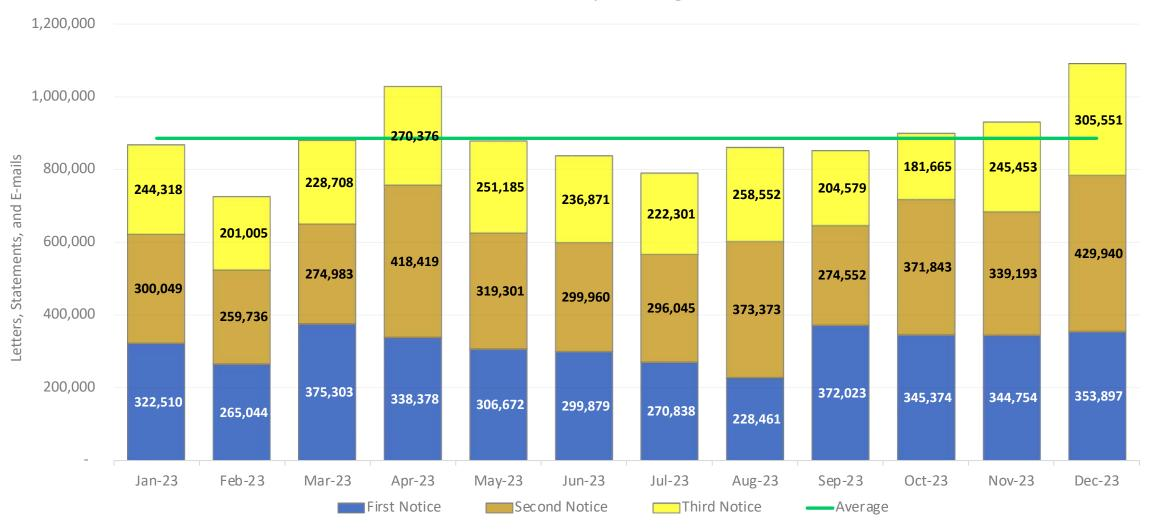
I. Roadway performance

II.Call center performance

CTRMA Invoicing Trends (Past Year)

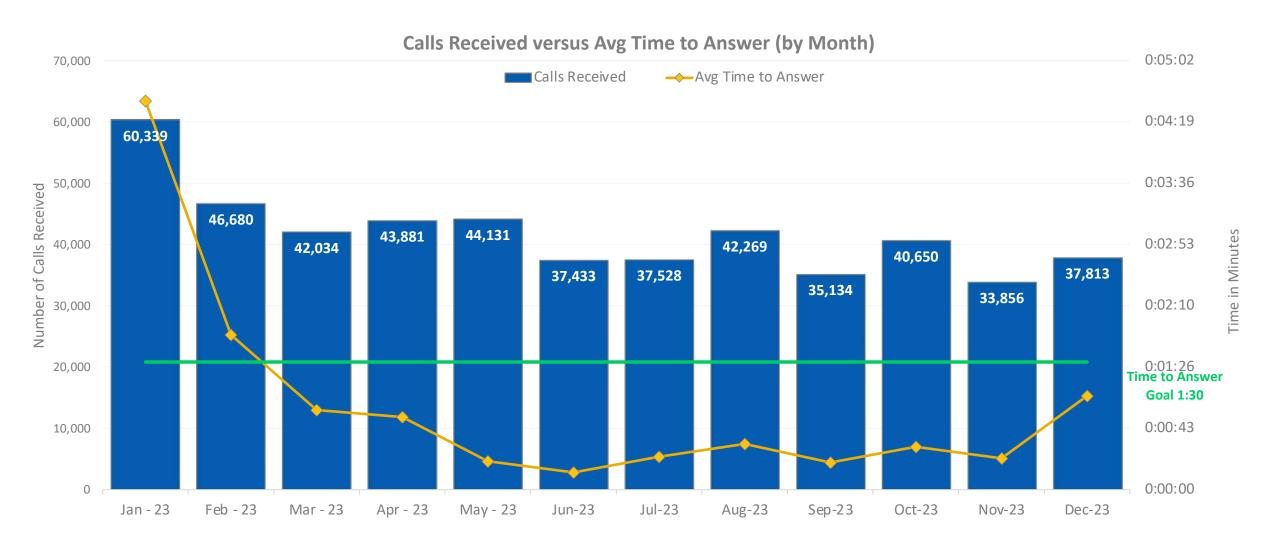


Monthly Invoicing



Call Center Performance (Past Year)

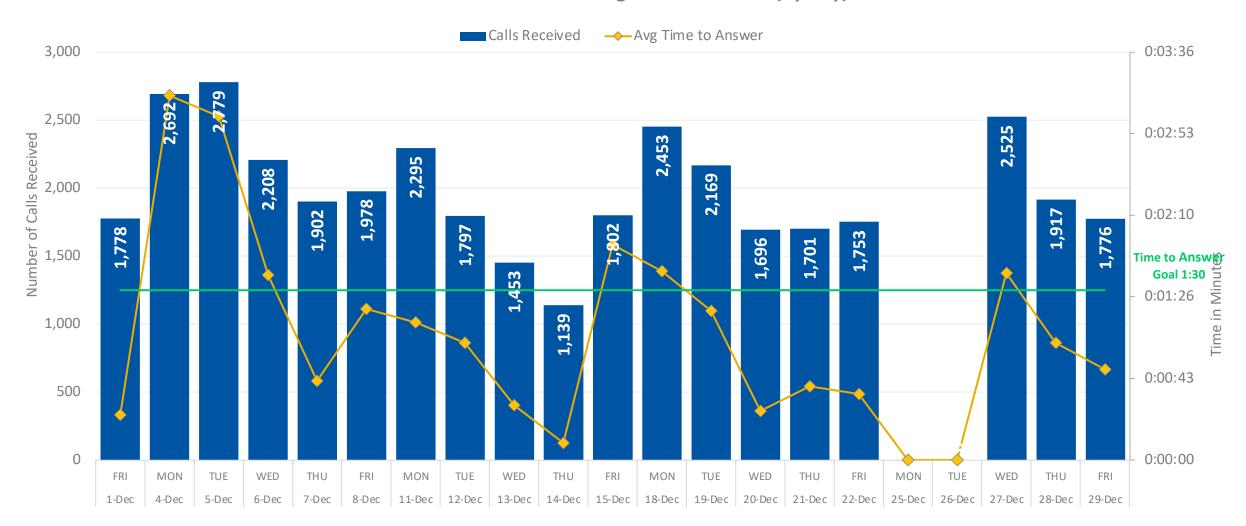




Call Center Performance (December 2023)

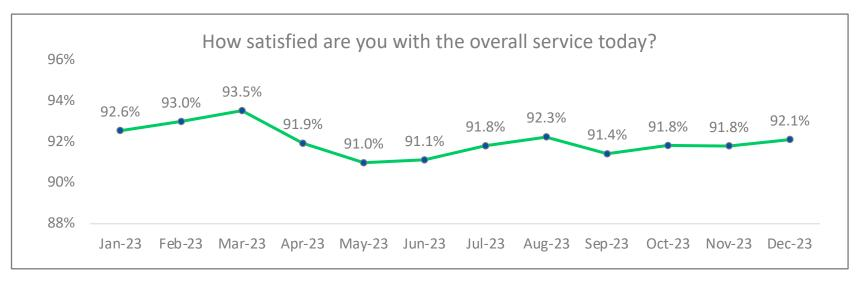


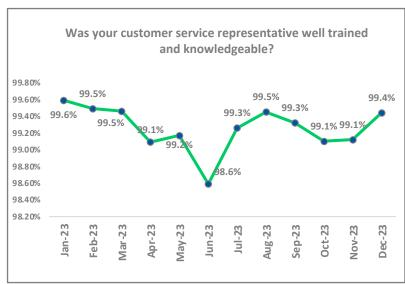
Calls Received versus Avg Time to Answer (by Day)

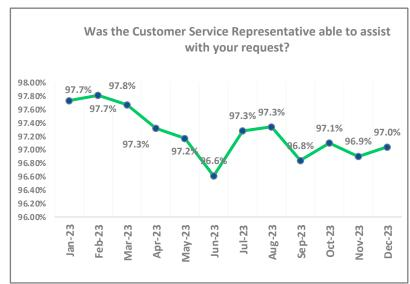


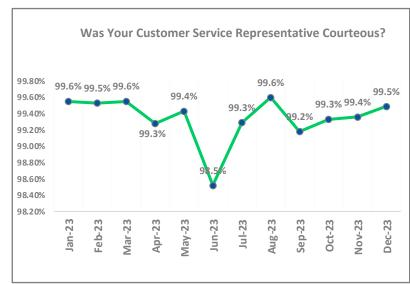
Call Center Customer Satisfaction













EXECUTIVE SESSION



EXECUTIVE SESSION

ITEMS #11-14

- 11. Discuss the exchange or purchase of one or more parcels or interests in real property owned by the Mobility Authority and related legal issues as authorized by §551.071 (Consultation with Attorney) and §551.072 (Deliberation Regarding Real Property).
- 12. Discuss legal issues related to claims by or against the Mobility Authority; pending or contemplated litigation and any related settlement offers; or other matters as authorized by §551.071 (Consultation with Attorney).
- 13. Discuss legal issues relating to procurement and financing of Mobility Authority transportation projects and toll system improvements, as authorized by §551.071 (Consultation with Attorney).
- 14. Discuss personnel matters as authorized by §551.074 (Personnel Matters).



REGULAR MEETING OF THE

BOARD OF DIRECTORS

ADJOURN MEETING #15

January 31, 2024